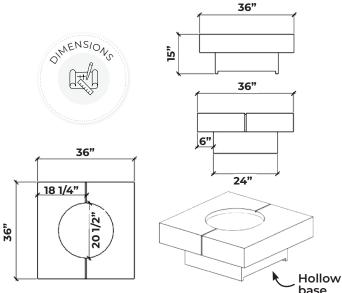
Element 36





Min. and Max. Gas *Inlet Pressures:*

The installer is responsible for using the correct fuel lines and/or regulation to provide gas to the fire feature within the specified minimum and maximum gas inlet pressures.

Refer to installation manual for further information

DEFINITIVELY CHIC

Warm up your days with this versatile firepit. Featuring ample table space for greater functionality.

Product Features/Specifications:

- 55K BTU Natural Gas
- 50K BTU Liquid Propane
- Complimentary Lava Rocks
- Other media available for purchase
- Manual Lit Ignition (available for upgrade to Electronic Ignition - please contact for further information)
- Weight: 198 lbs.
- Overhead clearance: 84" 120" (depending on burner) and 36" horizontally to combustibles.



Gas Inlet Pressures

: CAPPUCCINO :

Match Light	Minimum	Maximum
Natural Gas	3.5" W.C. (.8718Kpa)	7.0" W.C. (1.7436Kpa)
Liquid Propane	11.0" W.C. (2.7399 Kpa)	13.0" W.C. (3.2381 Kpa)

МОСНА



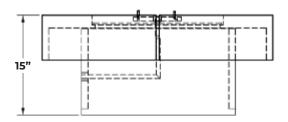


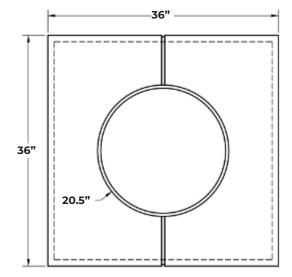
Please contact us at 1-604-278-4939 with any questions.

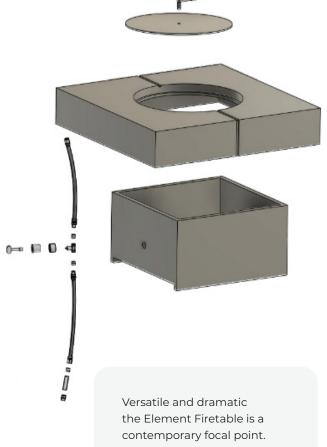
We also encourage you to explore our website at www.dreamcastdesign.com

Our experienced team can assist you with product information, installation and design recommendations.

Element 36







the Element Firetable is a contemporary focal point. This fire table offers room for entertainment and is still compact enough to work in smaller spaces.



Please contact us at 1-604-278-4939 with any questions.

We also encourage you to explore our website at www.dreamcastdesign.com

Our experienced team can assist you with product information, installation and design recommendations.